Investor update Q1 2021

April 21, 2021

AkzoNobel

Polar Pod partnership to push boundaries of scientific exploration

A pioneering expedition which will send a manned oceanographic platform drifting around Antarctica has brought AkzoNobel on board as exclusive paints and coatings partner. The Polar Pod will enable scientists and researchers to study the Antarctic Circumpolar Current, which has a major influence on the Earth's climate. AkzoNobel will support the 1,000-ton platform for the next five years, from project construction through to the completion of its three-year mission, which is expected to start in December 2023.

AkzoNobel

Agenda Key highlights **Financial review** Concluding remarks Q&A Alternative performance measures (APM)

AkzoNobel uses APM adjustments to the IFRS measures to provide supplementary information on the reporting of the underlying developments of the business. A reconciliation of the alternative performance measures to the most directly comparable IFRS measures can be found in the appendix to this presentation.

This Investor Update covers the highlights for the quarter. We recommend to read the Investor Update in combination with the AkzoNobel Q1 2021 Report. The Q1 2021 Report provides additional information, including the IAS34 condensed consolidated financial statements.



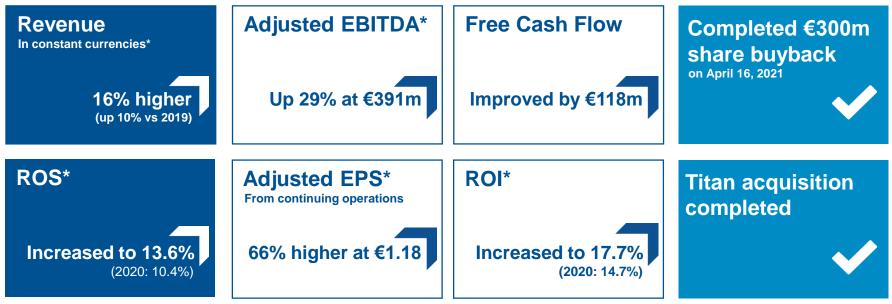
Key highlights

Investor update | Q1 2021 3

Strong growth and profitability in Q1

AkzoNobel







Powerful start to Grow & Deliver strategy AkzoNobel

POR

- Growth for third consecutive quarter (volumes up 8% vs. 2019)
- Closed acquisition of Titan
 Paints in Spain; recognized for environmental performance
- Strong growth for Powder Coatings; dedicated portfolio for Electric Vehicles

- Strong focus on margin management
- Now 100% renewable electricity for France, and 11 other countries
- Major ERP integration completed in China

People. Planet. Paint.

Focus on growth underpinned by robust end market demand

North **EMEA** North South South America America Asia Asia **Paints** Industrial Powder Automotive and Specialty **Marine and Protective**

End market demand (y-o-y)





AkzoNobel

Powder coatings fastest growing and high performing segment

AkzoNobel

~€8bn market

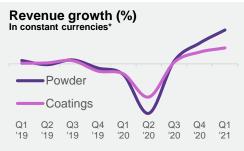
Fastest growing end market in coatings¹

€1.1bn revenue in 2020

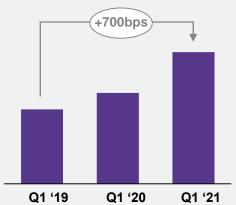
Clear market leader Sustainable solutions

Interpon

POWDER COATINGS



ROS* (%)



Continuing to invest in growth...



We now offer a dedicated powder coatings portfolio for electric vehicles alongside a team of technical specialists to provide expert assistance



Our new R&D facility in Como, features an application lab, process lab, and analytical and testing lab and is dedicat to delivering low cure powder coatings



The acquisition of Stahl Powder Coatings offers both UV and thermally curing powders enabling us to penetrate the low cure (80-100°C) domain, opening up new markets like plywood and thermoplastics



We are expanding our business in architectural applications. The Varso Tower in Warsaw features a sleek black exterior created by using our Interpon D2525 super-durable topcoat

¹Source: Orr & Boss, market growth in value

RESICOAT

Experts in Functional Powder Coatings

Paints South America continues to deliver, despite FX headwinds

~€3.5bn market

€0.4bn revenue in 2020

Leading positions in Argentina, Bolivia, Brazil and Uruguay

Q1 2021 revenue up 62% in constant currency vs. Q1 2019

Double digit revenue growth in last three quarters

Outgrowing market through...

AkzoNobel

- Solid margin management to offset transactional FX impact
- Stronger customer and painter relationships during COVID-19
- Improving shopping experience and distribution reach
- Developing premium segment with focus on color decoration and exterior protection



Achieved our goal of 100% water reuse in Mauá, Brazil, where we installed a water treatment plant in 2017





Financial review

ROS* improved 320bps to 13.6% due to higher volumes and cost savings

€ million	Q1 2020	Q1 2021	Δ%	∆%CC	∆%CC Vs. Q1 '19
Revenue	2,058	2,263	10%	16%	10%
Adjusted EBITDA*	302	391	29%		
Adjusted operating income*	214	307	43%		
ROS*	10.4%	13.6%			
ROI*	14.7%	17.7%			

Revenue development Q1 2021 (%)

🗾 Increase 📃 Decrease



AkzoNobel

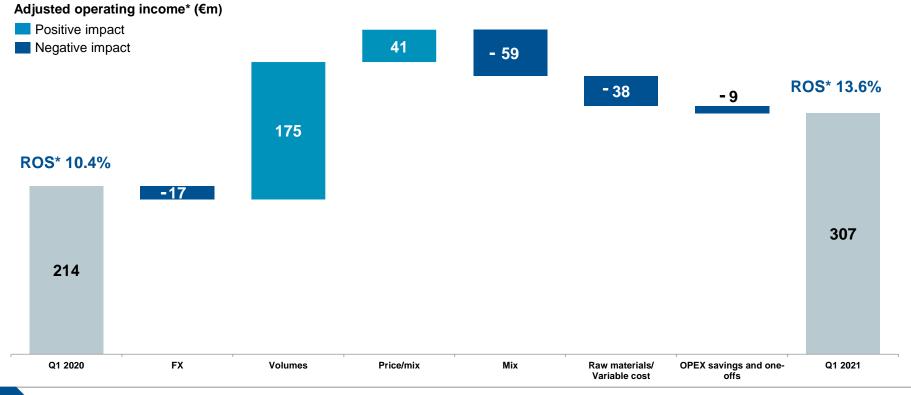
We've invested in pioneering coatings application technology from Qlayers – one of the winners in our 2019 Paint the Future startup challenge. Their innovative industrial system offers a fully automated solution that is safer, more consistent and faster than the manual coating processes currently being used.





Higher volumes and cost savings delivered 43% more profit

AkzoNobel

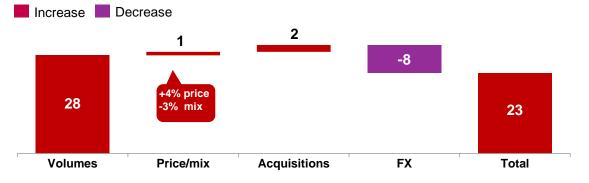




Paints ROS up 740bps at 15.9%, driven by strong demand in all regions

€ million	Q1 2020	Q1 2021	Δ%	∆%CC	∆%CC Vs. Q1 '19
Revenue	754	930	23%	31%	20%
Adjusted EBITDA*	100	183	83%		
Adjusted operating income*	64	148	131%		
ROS*	8.5%	15.9%			

Revenue development Q1 2021 (%)



AkzoNobel



With the UK firmly bitten by the DIY bug, we recently launched our new Dulux Simply Refresh range, which refreshes walls in a single coat. It's available in two carefully curated color collections – One Coat and Feature Wall – for both neutral and bold palettes. As well as removing the hassle from decorating, the new products will also help to save valuable time



Coatings volumes 10% higher as demand continues to improve

€ million Q1 Q1 Δ% **∆%CC** ∆%CC 2020 2021 Vs. Q1 '19 Revenue 1.295 1.332 3% 8% 5% Adjusted EBITDA* 230 234 2% 3% Adjusted operating income* 190 196 ROS* 14.7% 14.7%

Revenue development Q1 2021 (%)


📕 Increase 📕 Decrease

. .

AkzoNobel



McLaren Racing's 2021 Formula 1 car again features our highperformance coatings, following an extension to the long-standing partnership which debuted in 2008. AkzoNobel is providing its Sikkens vehicle refinish products for all painted parts of the MCL35M, as well as the team's transport, garage and accessories.



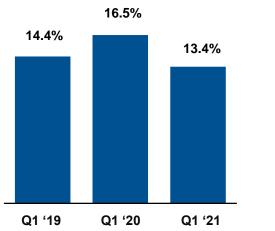


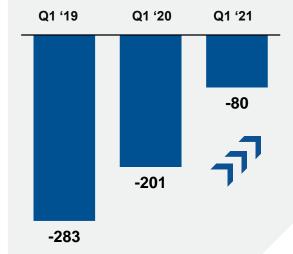
Strong working capital management; Free cash flow continues to improve

AkzoNobel

Operating working capital (Trade) as a % of revenue

Free cash flow (FCF) €m excl. pension pre-funding and topup payments*





 Operating working capital (trade): 13.4% in Q1 2021 (2020: 16.5%)

Net Debt/EBITDA 1.0 times (Q1 2020: 1.2)

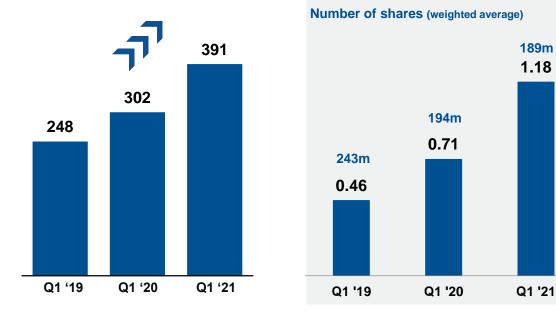
. 1

Adjusted EPS up 66% to €1.18 per share, €300m share buyback completed

Adjusted earnings per share* (EPS) from cont. operations (€)

AkzoNobel

Adjusted EBITDA* (€)



I €1 billion share buyback will be started on April 27, 2021. To be completed in Q1 2022





Concluding remarks

AkzoNobel

Q1 Highlights

- Revenue up 10% and 16% higher in constant currencies with strong growth in Asia
- **ROS** increased to 13.6% (Q1 2020: 10.4%)
- Solution Stare Start Start
- Acquisition of Titan Paints in Spain completed in March 2021

Outlook

AkzoNobel targets to grow at least in line with its relevant markets.

Trends differ per region and segment with raw material disruption and inflation expected, especially in Q2 and Q3. Margin management and cost discipline are in place to deliver 50 basis points increase in return on sales.

The company targets a leverage ratio of 1-2 times net debt/EBITDA and commits to retain a strong investment grade credit rating.

Upcoming events

AkzoNobel

Annual general meeting of shareholders Ex-dividend date of 2020 final dividend Record date of 2020 final dividend Payment of 2020 final dividend Report for second quarter 2021

April 22, 2021 April 26, 2021 April 27, 2021 May 6, 2021 July 21, 2021



A focused, high performing, paints and coatings company

AkzoNobel

- Strong global brands
- Leading positions in large and attractive markets
- Balanced geographic exposure: ~50% revenue from emerging markets
- Well positioned to accelerate growth and enhance profitability
- Significant returns to shareholders



Disclaimer/forward-looking statements

AkzoNobel

This presentation does not constitute or form a part of any offer to sell, or any invitation or other solicitation of any offer, to buy or subscribe for any securities in the United States or any other jurisdiction.

Some statements in this presentation are 'forward-looking statements'. By their nature, forward-looking statements involve risk and uncertainty because they relate to events and depend on circumstances that may occur in the future. These forward-looking statements involve known and unknown risks, uncertainties and other factors that are outside of our control and impossible to predict and may cause actual results to differ materially from any future results expressed or implied. These forward-looking statements are based on current expectations, estimates, forecasts, analyses and projections about the industries in which we operate and management's beliefs and assumptions about possible future events. You are cautioned not to put undue reliance on these forward-looking statements, which only speak as of the date of this presentation and are neither predictions nor guarantees of possible future events or circumstances. We do not undertake any obligation to release publicly any revisions to these forward-looking statements to reflect events or circumstances after the date of this presentation or to reflect the occurrence of unanticipated events, except as may be required under applicable securities laws.

This report contains statements which address such key issues as AkzoNobel's growth strategy, future financial results, market positions, product development, products in the pipeline and product approvals. Such statements should be carefully considered, and it should be under-stood that many factors could cause forecast and actual results to differ from these statements. These factors include, but are not limited to, price fluctuations, currency fluctuations, developments in raw material and personnel costs, pensions, physical and environmental risks, legal issues, and legislative, fiscal, and other regulatory measures, as well as significant market disruptions such as the impact of pandemics. Stated competitive positions are based on management estimates supported by information provided by specialized external agencies. For a more comprehensive discussion of the risk factors affecting our business, please see our latest annual report, a copy of which can be found on the company's corporate website <u>www.akzonobel.com</u>

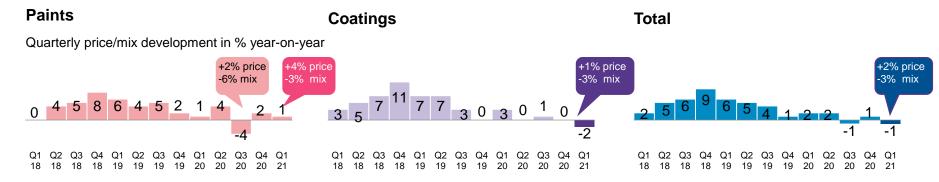




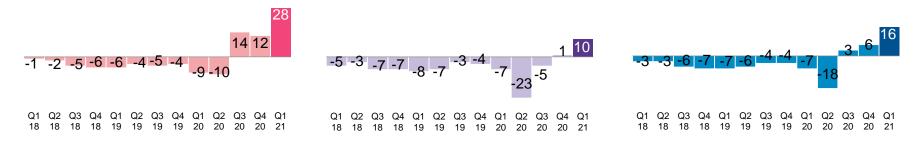
Appendix

Investor update | Q1 2021 21

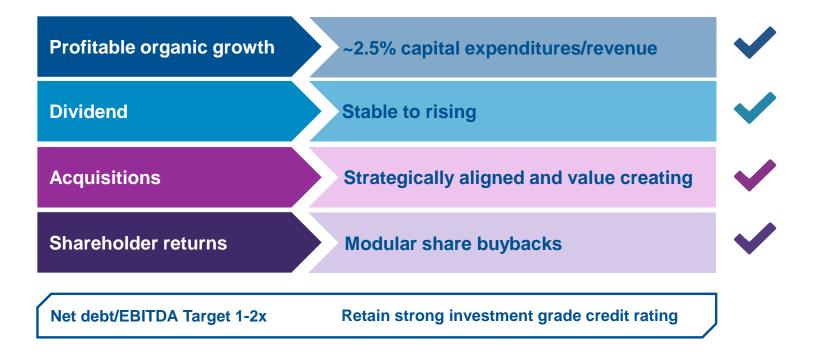
Delivered growth for third quarter in a row; AkzoNobel Q1 revenue up 16% in constant currencies



Quarterly volume* development in % year-on-year



Delivering on capital allocation priorities AkzoNobel





Performance measures and assumptions AkzoNobel

Definitions of alternative performance measures

- Adjusted earnings per share are the basic earnings per share from operations, excluding identified items and taxes thereon
- Adjusted operating income is operating income excluding identified items
- Adjusted EBITDA is operating income excluding depreciation, amortization and identified items
- **Constant currencies** calculations exclude the impact of changes in foreign exchange rates
- Identified items are special charges and benefits, results on acquisitions and divestments, major restructuring and impairment charges, and charges and benefits related to major legal, environmental and tax cases
- ROI is adjusted operating income of the last 12 months as percentage of average invested capital
- ROS is adjusted operating income as percentage of revenue; ROS excluding unallocated cost was reported in relation to the Winning together: 15 by 20 strategy and is no longer reported
- Leverage ratio is calculated as net debt divided by EBITDA, which is calculated as the total of the last 12 months
- Operating working capital (Trade) is defined as the sum of inventories, trade receivables and trade payables. When expressed as a ratio, operating working capital is measured against four times last quarter revenue

Assumptions for 2021

- **T** Revenue growth \geq market CAGR
- **¬** ROS[∗] +50bps CAGR
- Other activities €140-180 million
- Effective tax rate ~27% (cash tax rate ~20%)
- Capital expenditures ≥€250 million
- Dividend policy "stable to rising"
- Leverage 1-2x net debt/EBITDA

Alternative performance measures

AkzoNobel

Operating income (€m)	Q1 '20	Q1 '21	Δ%
Decorative Paints	58	147	153%
Performance Coatings	182	194	7%
Other activities	(53)	(38)	
Total	187	303	62%

ldentified items (€m)	Q1 '20	Q1 '21
Decorative Paints	(6)	(1)
Performance Coatings	(8)	(2)
Other activities	(13)	(1)
Total	(27)	(4)

Adjusted operating income (€m)	Q1 '20	Q1 '21	Δ%
Decorative Paints	64	148	131%
Performance Coatings	190	196	3%
Other activities	(40)	(37)	
Total	214	307	43%

OPI margin (%)	Q1 '20	Q1 '21
Decorative Paints	7.7	15.8
Performance Coatings	14.1	14.6
Total	9.1	13.4

ROS (%)	Q1 '20	Q1 '21
Decorative Paints	8.5	15.9
Performance Coatings	14.7	14.7
Total	10.4	13.6

Adjusted earnings per share from continuing operations	Q1 '20	Q1 '21
Profit before tax from continuing operations	181	302
Identified items reported in operating income	27	4
Adjusted income tax	(59)	(74)
Non-controlling interests	(12)	(10)
Adjusted net income from continuing operations	137	222
Weighted average number of shares (in millions)	194	189
Adjusted earnings per share from continuing operations	0.71	1.18

Average invested capital (€m)	Q1 '20	Q1 '21	Δ%
Decorative Paints	2,993	2,776	(7%)
Performance Coatings	3,368	3,394	1%
Other activities	710	556	(22%)
Total	7,071	6,726	(5%)

ROI (%)	Q1 '20	Q1 '21
Decorative Paints	14.1	23.7
Performance Coatings	22.0	20.8
Total	14.7	17.7

EBITDA (€m)	Q1 '20	Q1 '21
Operating income	915	1,079
Depreciation and amortization	365	356
EBITDA	1,280	1,435

Adjusted EBITDA (€m)	Q1 '20	Q1 '21
Adjusted operating income	1,042	1,192
Depreciation and amortization (excluding identified items)	353	339
Adjusted EBITDA	1,395	1,531

Net Debt (€m)	Q1 '20	Q1 '21
Short term investments	(2)	(301)
Cash and cash equivalents	(832)	(1,197)
Long-term borrowings	2,036	2,765
Short-term borrowings	294	141
Net Debt	1,496	1,408

Leverage ratio	Q1 '20	Q1 '21
Net debt	1,496	1,408
EBITDA	1,280	1,435
Leverage ratio	1.2	1.0



Additional financial information

AkzoNobel

Consolidated statement of free cash flows* Operating income to net income

€ million	Q1 2020	Q1 2021
EBITDA	277	388
Impairment losses	-	-
Pre-tax result on acquisitions and divestments	-	(11)
Changes in working capital	(353)	(291)
Pension pre-funding	-	-
Pension top-up payments	(5)	(8)
Other changes in provisions	(33)	(58)
Interest paid	(5)	(4)
Income tax paid	(34)	(44)
Other changes	(7)	(3)
Net cash from operating activities	(160)	(31)
Capital expenditures	(46)	(57)
Free cash flow	(206)	(88)
Net Debt	1,496	1,496
Leverage (Net Debt/EBITDA)	1.2	1.0

€ million	Q1 2020	Q1 2021	
Operating income	187	303	
Net financing expenses	(13)	(8)	
Results from associates and joint	7	7	
ventures	1	1	
Profit before tax	181	302	
Income tax	(54)	(73)	
Profit from continuing operations	127	229	
Profit from discontinued operations	(1)	(2)	
Profit for the period	126	227	
Non-controlling interests	(12)	(10)	
Net income from total operations	114	217	
Earnings per share (in €)	Q1 2020	Q1 2021	
Total operations	0.59	1.15	
Adjusted earnings per share* (in €)	Q1 2020	Q1 2021	
Continuing operations	0.71	1.18	